

Spec No.: DL-TOP3528W30-06W Rev No.: V.2
HONGKONG DOUBLE LIGHT ELECTRONICS TECHNOLOGY CO.,LIMITED

www.ledlight-components.com

Features:

- 1. P-LCC-2 package.
- 2. White package.
- 3. Optical indicator.
- 4. Colorless clear window.
- 5. Ideal for backlight and light pipe application.
- 6. Inter reflector.
- 7. Wide viewing angle.
- 8. Suitable for automatic placement equipment.
- 9. Suitable for vapor-phase reflow, Infrared reflow and wave solder processes.
- 10. Available on tape and reel (8mm Tape).
- 11. The product itself will remain within RoHS compliant Version.

Descriptions:

1. The TOP3528 series is available in soft red, orange, yellow, green, blue and white. Due to the package design, the LED has wide viewing angle and optimized light coupling by inter reflector. This feature makes the SMT TOP LED ideal for light pipe application. The low current requirement makes this device ideal for portable equipment or any other application where power is at a premium.

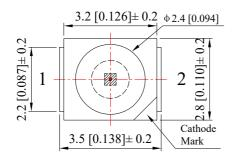
Applications:

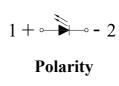
- 1. Automotive: Backlighting in dashboards and switches.
- 2. Telecommunication: Indicator and backlight in telephone and fax
- 3. Indicator and backlight for audio and video equipment.
- 4. Indicator and backlight in office and family equipment.
- 5. Flat backlight for LCD's, switches and symbols.
- 6. Light pipe application.
- 7. General use.

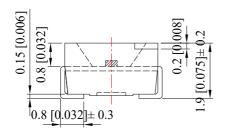
Spec No.: DL-TOP3528W30-06W Rev No.: V.2 Date: Dec./21/2008 Page: 2 OF 10

HONGKONG DOUBLE LIGHT ELECTRONICS TECHNOLOGY CO.,LIMITED

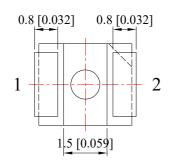
♦ Package Dimension:

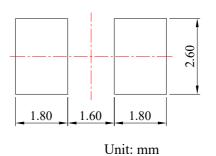






Recommended Soldering Pad Dimensions





Tolerance: ± 0.10mm

Part No.	Chip Material	Lens Color	Source Color
DL-TOP3528W30-06W	InGaN	Yellow Diffused	Warm White

Notes:

- 1. All dimensions are in millimeters.
- 2. Tolerance is ± 0.10 mm (.004") unless otherwise specified.
- 3. Specifications are subject to change without notice.

Spec No.: DL-TOP3528W30-06W Rev No.: V.2 Date: Dec./21/2008 HONGKONG DOUBLE LIGHT ELECTRONICS TECHNOLOGY CO.,LIMITED

8 Page: 3 OF 10

♦ Absolute Maximum Ratings at Ta=25°C

Parameters	Symbol	Max.	Unit	
Power Dissipation	PD	95	mW	
Peak Forward Current (1/10 Duty Cycle, 0.1ms Pulse Width)	IFP	100	mA	
Continuous Forward Current	IF	25	mA	
Reverse Voltage	VR	5	V	
Electrostatic Discharge (HBM)	ESD	1000	V	
Operating Temperature Range	Topr	-40℃ to +80℃		
Storage Temperature Range	Tstg	-40°C to +85°C		
Soldering Temperature	Tsld	260°C for 5 Seconds		

Electrical Optical Characteristics at Ta=25 ℃

Parameters	Symbol	Min.	Тур.	Max.	Unit	Test Condition	
Luminous Intensity *	IV	1850	2500		mcd	IF=20mA (Note 1)	
Viewing Angle *	2θ1/2		120		Deg	IF=20mA (Note 2)	
Chromaticity Coordinates	х		0.44			IF=20mA (Note 3)	
	у		0.40				
Forward Voltage	VF	3.00	3.30	3.80	V	IF=20mA	
Reverse Current	IR			10	μΑ	V _R =5V	

Notes:

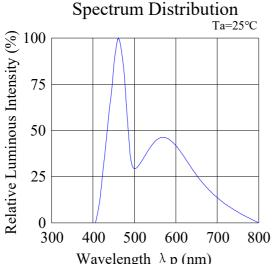
- 1. Luminous Intensity Measurement allowance is ± 10%.
- 2. $\theta \frac{1}{2}$ is the off-axis angle at which the luminous intensity is half the axial luminous intensity.
- 3. It use many parameters that correspond to the CIE 1931 2°. X, Y, and Z are CIE 1931 2° values of Red, Green and Blue content of the measurement.

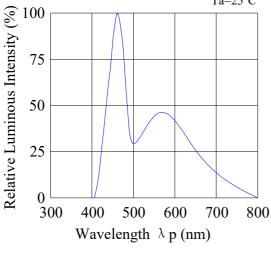
Spec No.: DL-TOP3528W30-06W Rev No.: V.2 Date: Dec./21/2008 Page: 4 OF 10

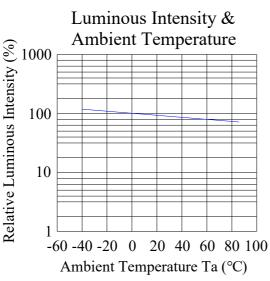
HONGKONG DOUBLE LIGHT ELECTRONICS TECHNOLOGY CO.,LIMITED

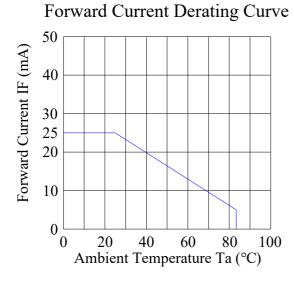
Typical Electrical / Optical Characteristics Curves

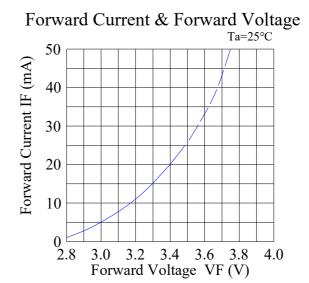
(25°C Ambient Temperature Unless Otherwise Noted)

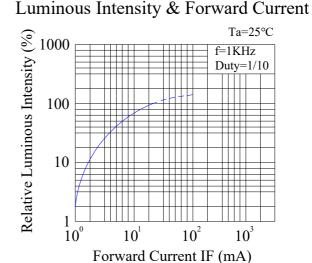


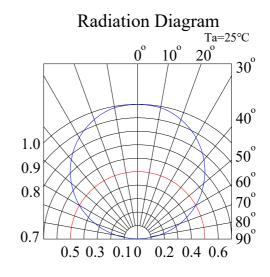








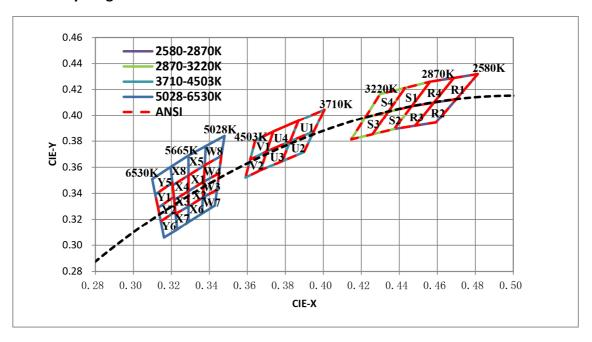




Spec No.: DL-TOP3528W30-06W Rev No.: V.2 Date: Dec./21/2008 HONGKONG DOUBLE LIGHT ELECTRONICS TECHNOLOGY CO.,LIMITED

Page: 5 OF 10 www.ledlight-components.com

♦ CIE Chromaticity Diagram:



Chromaticity Coordinates Specifications for Bin Rank

(IF=20mA, Ta=25°C)

Code	Color Temperature (K)	x y	x y	x y	x y
		1	2	3	4
		0.4813 0.4319	0.4700 0.4126	0.4582 0.4099	0.4687 0.4289
R	2580~2870	0.4700 0.4126	0.4593 0.3944	0.4483 0.3919	0.4582 0.4099
		0.4582 0.4099	0.4483 0.3919	0.4373 0.3893	0.4465 0.4071
		0.4687 0.4289	0.4582 0.4099	0.4465 0.4071	0.4562 0.4260
S	2870~3220	1	2	3	4
		0.4562 0.4260	0.4465 0.4071	0.4344 0.4032	0.4430 0.4212
		0.4430 0.4212	0.4344 0.4032	0.4221 0.3984	0.4299 0.4165
		0.4344 0.4032	0.4260 0.3853	0.4147 0.3814	0.4221 0.3984
		0.4465 0.4071	0.4373 0.3893	0.4260 0.3853	0.4344 0.4032

Notes:

- 1. Color coordinates measurement allowance is ± 0.01.
- 2. One delivery will include up to two consecutive color ranks and three luminous intensity ranks of the products the quantity-ratio of the ranks is decided by **DOUBLE LIGHT**

Spec No.: DL-TOP3528W30-06W Rev No.: V.2 Date: Dec./21/2008 Page: 6 OF 10

HONGKONG DOUBLE LIGHT ELECTRONICS TECHNOLOGY CO.,LIMITED

♦ Reliability Test Items And Conditions:

The reliability of products shall be satisfied with items listed below:

Confidence level: 90%.

LTPD: 10%.

1) Test Items and Results:

No.	Test Item	Test Hours/Cycles	Test Conditions	Sample Size	Ac/Re
1	Resistance to Soldering Heat	6 Min	Tsld=260±5℃, Min. 5sec	25pcs	0/1
2	Thermal Shock	300 Cycles	H: +100°C 5min ∫ 10 sec L: -10°C 5min	25pcs	0/1
3	Temperature Cycle	300 Cycles	H: +100°C 15min ∫ 5min L: -40°C 15min	25pcs	0/1
4	High Temperature Storage	1000Hrs.	Temp: 100°C	25pcs	0/1
5	DC Operating Life	1000Hrs.	IF=20mA	25pcs	0/1
6	Low Temperature Storage	1000Hrs.	Temp: -40℃	25pcs	0/1
7	High Temperature/ High Humidity	1000Hrs.	85°C /85%RH	25pcs	0/1

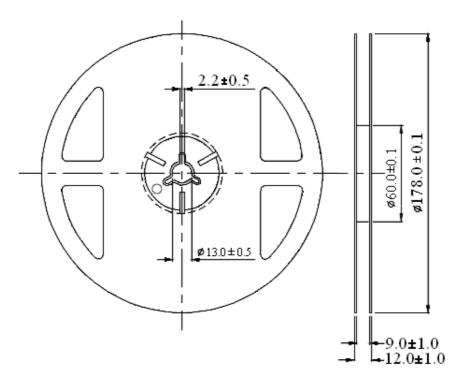
2) Criteria for Judging the Damage:

ltem	Symbol	ymbol Test Conditions -	Criteria for Judgment	
item	Syllibol		Min	Max
Forward Voltage	VF	IF=20mA		F.V.*)×1.1
Reverse Current	IR	VR=5V		F.V.*)×2.0
Luminous Intensity	IV	IF=20mA	F.V.*)×0.7	

*) F.V.: First Value.

Spec No.: DL-TOP3528W30-06W Rev No.: V.2 Date: Dec./21/2008 Page: 7 OF 10 HONGKONG DOUBLE LIGHT ELECTRONICS TECHNOLOGY CO.,LIMITED

♦ Reel Dimensions:

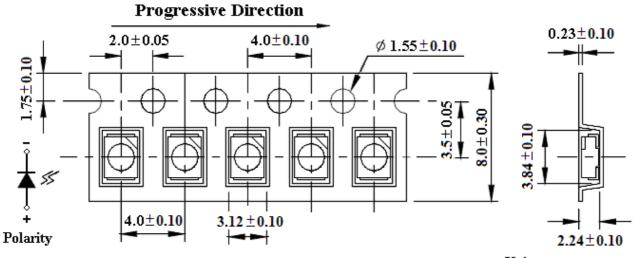


Unit: mm

Tolerance: ± 0.25 mm

Carrier Tape Dimensions:

Loaded quantity 2000 PCS Per reel.



Unit: mm

 $Tolerance: \pm 0.10\,mm$

Spec No.: DL-TOP3528W30-06W Rev No.: V.2 Date: Dec./21/2008 Page: 8 OF 10

HONGKONG DOUBLE LIGHT ELECTRONICS TECHNOLOGY CO.,LIMITED www.ledlight-components.com

◆ Please read the following notes before using the product:

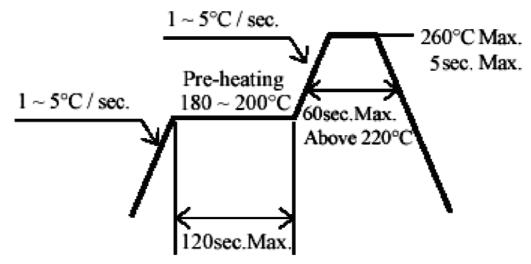
1. Over-current-proof

Customer must apply resistors for protection, otherwise slight voltage shift will cause big current change (Burn out will happen).

- 2. Storage
 - 2.1 Do not open moisture proof bag before the products are ready to use.
 - 2.2 Before opening the package, the LEDs should be kept at 30°C or less and 90%RH or less.
 - 2.3 The LEDs should be used within a year.
 - 2.4 After opening the package, the LEDs should be kept at 30°C or less and 70%RH or less.
 - 2.5 The LEDs should be used within 168 hours (7 days) after opening the package.
 - 2.6 If the moisture adsorbent material (silica gel) has fabled away or the LEDs have exceeded the storage

time, baking treatment should be performed using the following conditions. Baking treatment: 60±5°C for

- 24 hours.
- 3. Soldering Condition
 - 3.1 Pb-free solder temperature profile.



- 3.2 Reflow soldering should not be done more than two times.
- 3.3 When soldering, do not put stress on the LEDs during heating.
- 3.4 After soldering, do not warp the circuit board.
- 4. Soldering Iron

Each terminal is to go to the tip of soldering iron temperature less than 260°C for 5 seconds within once in

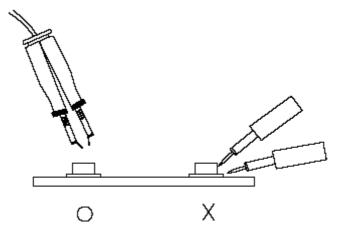
less than the soldering iron capacity 25W. Leave two seconds and more intervals, and do soldering of each terminal. Be careful because the damage of the product is often started at the time of the hand solder.

5. Repairing

Repair should not be done after the LEDs have been soldered. When repairing is unavoidable, a double-head soldering iron should be used (as below figure). It should be confirmed beforehand whether

Spec No.: DL-TOP3528W30-06W Rev No.: V.2 Date: Dec./21/2008 Page: 9 OF 10

the characteristics of the LEDs will or will not be damaged by repairing.



6. Caution in ESD

Static Electricity and surge damages the LED. It is recommended to use a wrist band or anti-electrostatic glove when handling the LED. All devices, equipment and machinery must be properly grounded.

Spec No.: DL-TOP3528W30-06W Rev No.: V.2 Date: Dec./21/2008 Page: 10 OF 10